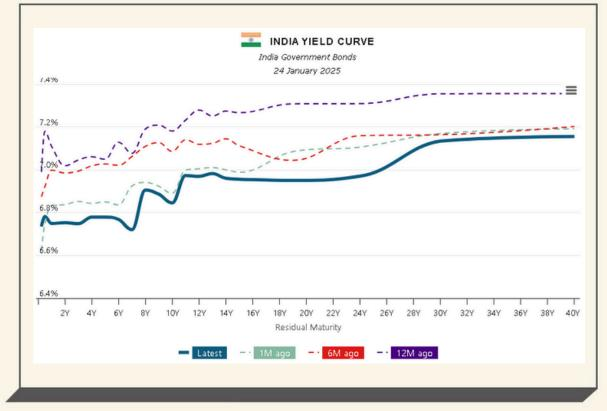
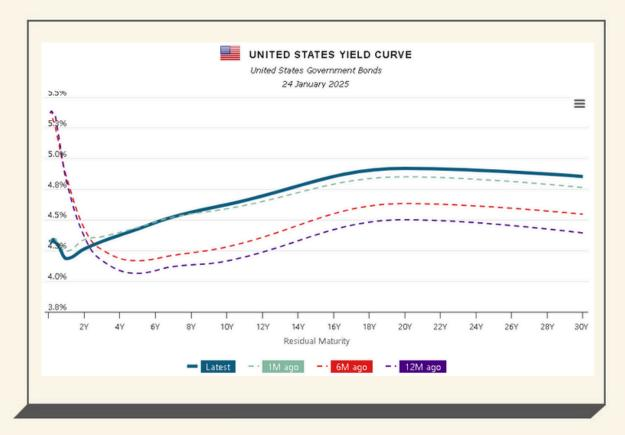
Debt Market News

INDIA 10-YEAR G-SEC BOND YIELD CURVE



UNITED STATES 10-YEAR G-SEC BOND YIELD CURVE



INDIA 10 YEAR G-SEC YIELD MOVEMENT (24/01/2025)

	6.	r • o ™ • • ≈ 717∗ -0.019 -0), 28%	100.500 Price	% of par +0.132 +0	. 13%		
Overview	v News Ideas D	Discussions Yield curve						
INIAO	V chart.							<>>
INTU	Y chart>							()
Yield	Price						∠ 0 6	E C Full chart
								Prev close 6.736%
								6.703
								6.7258
n								6.720%
h.,	And							6.715%
n .	dingView							

US 10 YEAR G-SEC YIELD MOVEMENT (24/01/2025)

		overnmer	nt Bo	onds 1	0 YR	Yield	ł		(See on Super	charts
	4.63	2 × -0.014 -0.30		7'00'5	ofpar +0'0	3'5 +0.11%	6				
US10Y chart	Ideas Discussio	ons Yield curve									Φ
Yield Price										0	ul chart
										Prev ala	(e 4,643) 13083
Ц.											4.640%
4,											4.630% 4.630% 4.630%
								25		03:00	4.6253
TT TradingView	12-00	12:30 15:00	16:30	18:00	19:00	21:00	22:30		01:00		

Dow Jones Futures



Nifty Bank

	48,516.55				+ Follow	
	-72.45 (0.15%) ↓ today					
	24 Jan, 10:36 am IST • Disclaime	er				
	1D 5D 1M	6M YTD 1Y	5Y Ma	×		
	48,700					
	48,600	10:35			Previous · · · · close 48,589.00	
	48,500				40,000.00	
	48,400					
	48,300	1:00 am	1:00 pm	3:00) pm	
	Open 48,546.05	Low	48,347.85	52-wk high	54,467.35	
1	High 48,720.25	Prev close	48,589.00	52-wk low	44,633.85	

USD/INR - US DOLLAR INDIAN RUPEE

USD/IN	NR - US Dollar Indian Rupee	86.259 -0.171 (-0.	20%) 🔻
	M a MMA.	Real-time Data · 10:38:11	86.5000
N	Mar M. M.		86.4500
MW	mmmm h	hand here	86.4000
			86.3500
		MIL	86.3000
Invest	ing.com		86.2610
	Volume Not Available		100
	14:00 16:00 18:00 20:00 22:00	1/24 02:00 08:00 10:00	

THE DOLLAR INDEX (DXY)

US Dollar Index (DXY) 107.530 -0.333	Technical Chart » (-0.31%) ▼
	108.2000
	108.1000
	108.0000
Manual	107.9000
	107.8000
h h	107.7000
	1
- Investing.com	107.6000
	107.5000 2.50k
10:30 12:00 14:00 16:00 18:00 20:00 22:00 1/24 02:00 06:30 08:00	
	0 10.0C
	5 years Ma



RBI asks banks to provide info on impact of proposed LCR norms: Report

<u>https://www.livemint.com/market/stock-</u> <u>market-news/india-bond-traders-eye-</u> <u>debt- sale-data-for-directional-triggers-</u> <u>11736483759725.html</u>



Stock Market LIVE: Sensex, Nifty flat; Broader mkts down 1%; Pharma index down 1.5%

https://www.livemint.com/market/stockmarket-news/india-bond-traders-eyedebt- sale-data-for-directional-triggers-11736483759725.html

Bank of Japan raises key interest rate to about 0.5%, citing inflation and higher wages

<u>https://www.livemint.com/market/stock-</u> <u>market-news/india-bond-traders-eye-</u> <u>debt- sale-data-for-directional-triggers-</u> <u>11736483759725.html</u>



India 10-year bond yield at 6-week low; investor buying boosts sentiment

<u>https://www.livemint.com/market/stock-</u> <u>market-news/india-bond-traders-eye-</u> <u>debt- sale-data-for-directional-triggers-</u> <u>11736483759725.html</u>






Budget 2025 in graphics: With FY26 fiscal target in sight, a new roadmap is now expected

<u>https://www.livemint.com/market/stock-</u> <u>market-news/india-bond-traders-eye-</u> <u>debt- sale-data-for-directional-triggers-</u> <u>11736483759725.html</u>

Dollar bull run just taking a pause; despite Trump push, Fed will find it hard to cut rates: Geoff Dennis

https://www.livemint.com/market/stockmarket-news/india-bond-traders-eyedebt- sale-data-for-directional-triggers-11736483759725.html





Rupee rises; volatility expectations drop on dwindling worries over US tariffs

<u>https://www.livemint.com/market/stock-</u> <u>market-news/india-bond-traders-eye-</u> <u>debt- sale-data-for-directional-triggers-</u> <u>11736483759725.html</u>